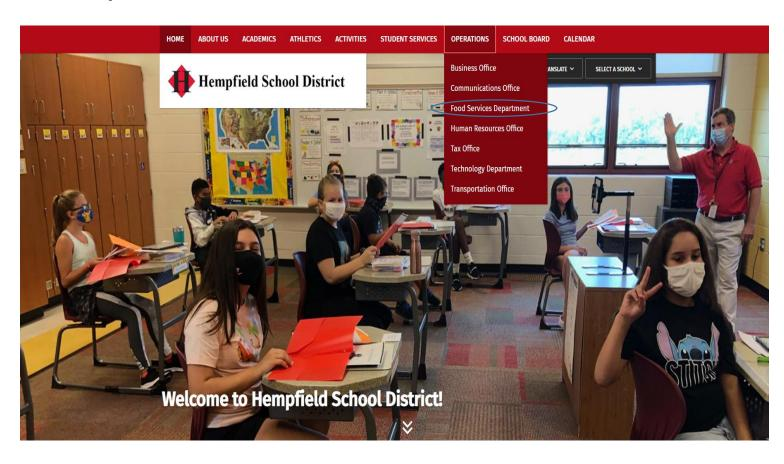
How To Order Meals Using Nutrislice

- Starting October 5, 2020 Hempfield Food Services will switch from the Google Doc forms using our new digital menu platform for meal ordering.
- Families will be able to order meals for Monday October 5, 2020 on Thursday October 1st using this new system.
- Ordering days have changed. When ordering meals for Monday pick-up, orders will need to be placed by Thursday 9:00 p.m. When ordering meals for Thursday pick-up, orders will need to be placed by Tuesday 9:00 p.m.
- Meals are only served on academic days. No meals are served on holidays and inservice days.



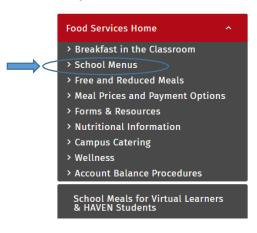


- Visit the Hempfield School District web site at www.hempfieldsd.org
- Go to the operations tab, then in the drop box select Food Services.





Food Services Department



Food Services Department

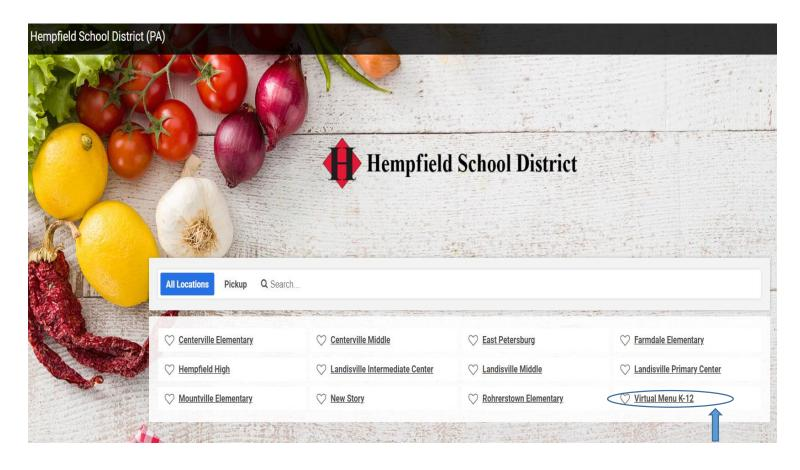




please contact the Food Service Office at 717-898-5566.

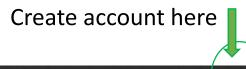
- When you arrive at Food Services page select School Menus.
- You will be taken to the Nutrislice menu page.
- Nutrislice is a web based program. Load times could vary depending on your internet speed/device.
- Nutrislice can be viewed on a desktop, laptop, tablet, and smart phone.

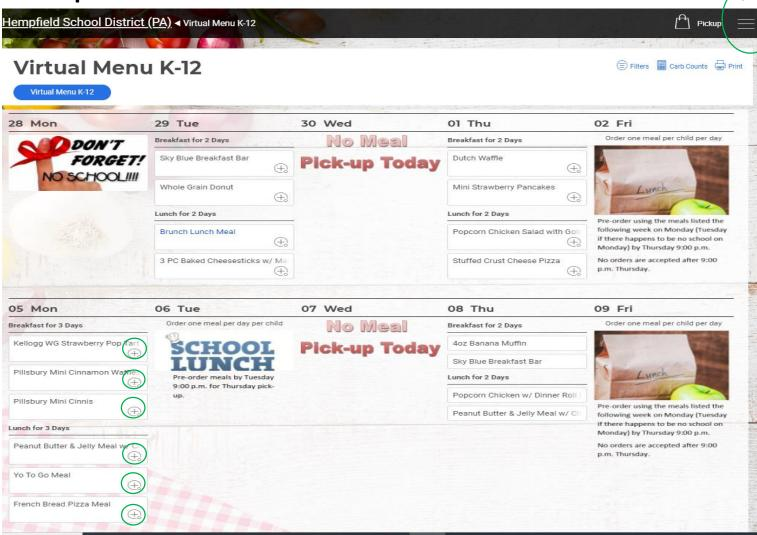




 When you reach the menu page, at the bottom right-hand corner you will see Virtual Menu K12. This is the menu you want to select for online meal ordering.

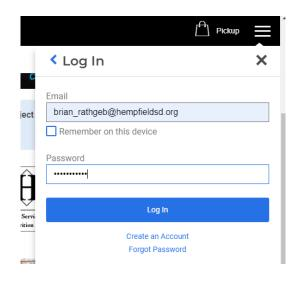


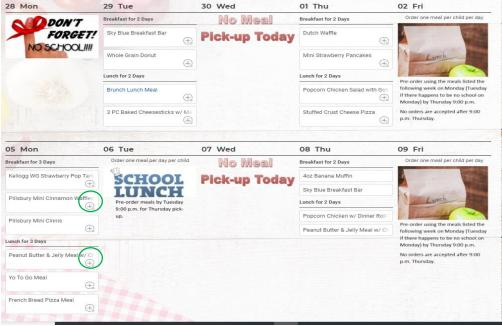




- When you select the Virtual Menu K12 you will be taken to the menu. You will need to create an account first.
- Click on the top right-hand corner where the three lines are to create your free account.

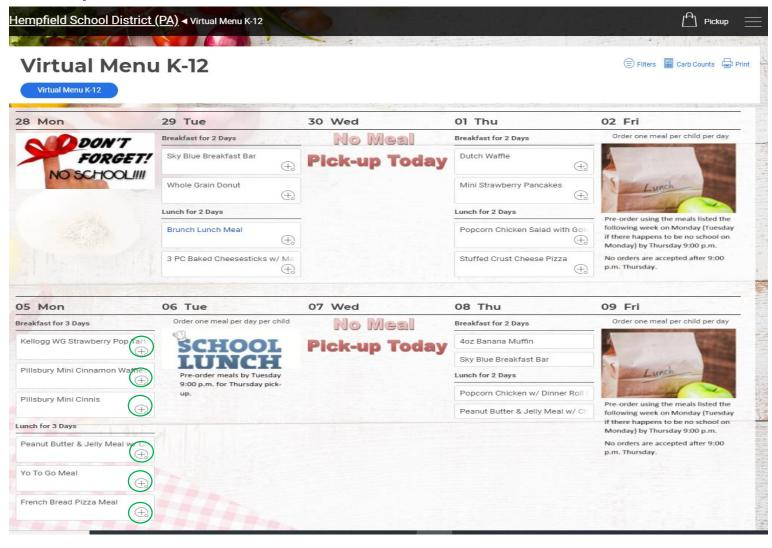






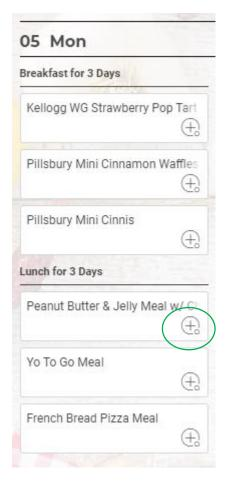
- Once you create a free account, you will then log in and now you can order.
- To order, simply select the circle with the + in the middle.

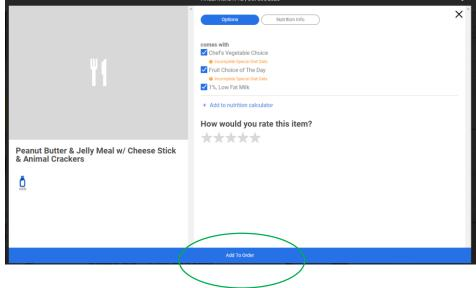




- For this example you want to order food on Thursday
 October 1st before the 9:00 p.m. cut off. You will use the menu listed on Monday
 October 5th and that is the food items you will also be picking up on Monday.
- Each menu item has a circle with a + sign in the middle, put your curser on that + sign and you will be able to order.

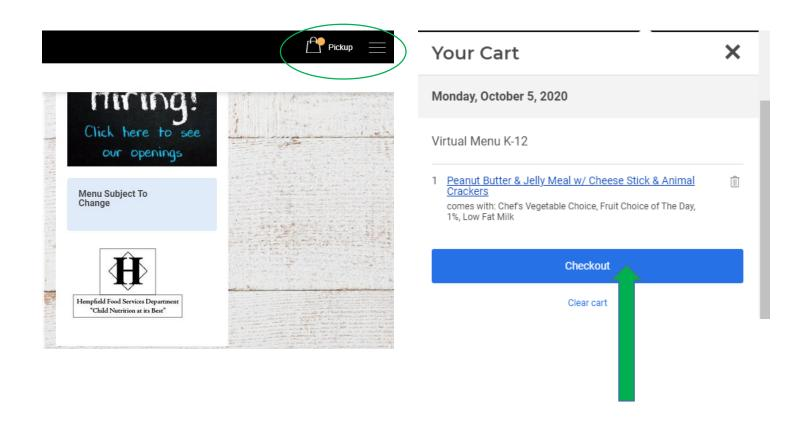






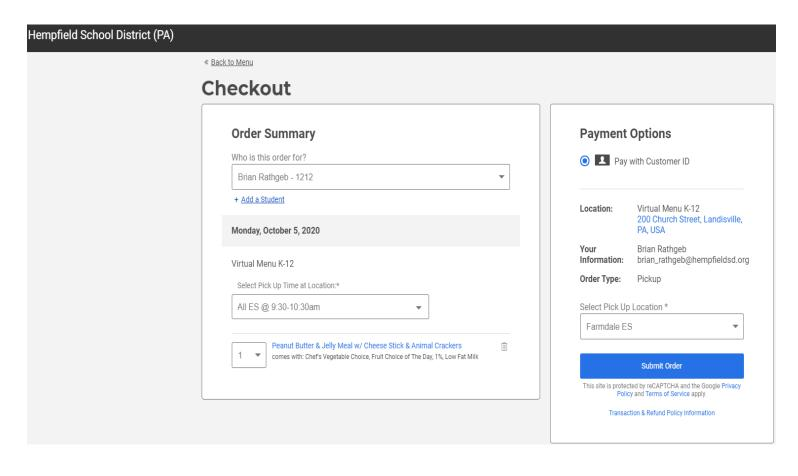
 As you select these items, they will appear. For example, you select the PB&J, the box to the left will pop-up. You will select add to the cart. It is very similar to online shopping.





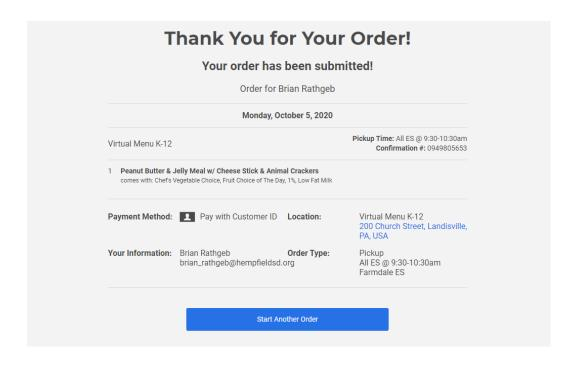
- For this example, let's say all we wanted was the Peanut Butter and Jelly Meal.
- We can now checkout.





- Once we hit checkout, an order summary will appear.
 Again, this is very similar to online shopping.
- For this example we will say that we are picking up for an elementary student which the pick-up time is 9:30-10:30 a.m. and the school we are selecting is Farmdale Elementary School because that is where the child normally attends.

Hempfield Food Services Department "Child Nutrition at its Best"



- You will receive this confirmation.
- Because you need to use an email to set up your account an email confirmation will be sent to the email address you provided.



Thank you

If you find you need help or you have questions please feel free to contact the Food Service Office at 717-898-5566 Monday – Friday 8:00 a.m. – 4:00 p.m.

